

<u>SPARK</u>

Sub Compact Single User Commentary

SOURCE VOLUMES

ΤВ

PGM

TB 3

Highlights

- Available From 0-3 Talkback Circuits
- Single User Commentary Using Dante Broadway Module
- Sub Compact Desktop Design
- Extra Dante Functions with 8x inputs & 8x Outputs on Dante Controller
 - Full Remote & Monitoring Using Windows 10 App GlenController

Overview

The Spark is the first of Glensound's next generation of commentary unit using Audinate's Broadway Dante chipset. It is a sub compact, single user unit, available in 4 different versions with options of 0 - 3 talkback circuits. It is fully integrated with GlenController, allowing comprehensive remote control and monitoring functions. With the increased demand for remote production and home working, the Spark fits the bill.

The Spark is the most technically proficient commentary or announcers interface available, from such a small design. For applications where desk space is at a premium, but quality and features are still paramount, Glensound proudly introduce the Spark.

Dante

Dante® Commentary



Sub Compact Single User Commentary

Features

SPARK

Four Versions To Choose From

- Spark With single programme monitor input, and one master output
- Spark 1 Adds 1 talkback channel and monitor
- Spark 2 Adds 2 talkback channels and monitors
- Spark 3 Adds 3 talkback channels and monitors

Glensound Grade Mic Amp

The Spark includes the highly regarded Glensound Grade mic amp system. This results in a clean audio input without distortion or clipping, that can be taken live to air with confidence and without any further processing. The mic input is on the rear panel via a 3 pin XLR socket. A small pot adjusts the gain level and there is a switch for 48v phantom power. Mic gain, phantom power and the compressor can also be set via the GlenController remote software.

Glensound Referee Compressor/Limiter System

Glensound has been fine tuning the way input signals are managed for decades. Glensound boxes are used in live news and sport environments, where the announcer can get immediately over enthusiastic, and be screaming down the microphone. Glensound manage this input in two ways. One by giving the input a high headroom to prevent clipping in the first place, then by using a specially configured compressor/limiter system. This system does not affect the general dynamics of the audio, so there is no lifting of levels. It only becomes active as the signal reaches peaks and approaches clipping. Then a gentle compression is added that, in a unifron mannar, becomes harder and harder as the signal approaches clip. The result is a background system, that has no affect on the general dynamics of the input, but prevents it from clipping.

Headphones

The rear panel has a 6.35mm jack socket for connecting headphones from 32-1000 ohms. The Spark features Glensound's automatic impedance matching system. This means the relative headphone pot level will be consistent regardless of the impedance of the headphones used (as long as they are between 32-1000 ohms).



Dante



Sub Compact Single User Commentary

Features

Power

Power is supplied on the network connection via an Neutrik EtherCON locking RJ45 connector. The SPARK must be connected to a PoE network switch for power, or by using a midspan PoE injector. There is also a 12VDC input on the side of the unit

Talk Buttons

For clarity, the Spark uses large and bright LED buttons for talk and mic on. These can be configured individually via the GlenController remote software, and can be set in the following way:



- Always on
- Always off
- Always on but muted when pressed (cough button)
- Latching on
- Momentary push to talk
- Intelligent (momentary and latching)

Interactions can also be set per talkback button to set if the activation of this button should mute the main programme Mic..

Headphone Mixer

The front panel has small monitoring pots that are routed to the headphones from the inputs on the Dante network:

- One monitoring pot on the Spark,
- Two monitoring pots on the Spark 1,
- Three monitoring pots on the Spark 2,
- Four monitoring pots on the Spark 3.



These are sprung pots that are kept flush with the panel when not in use. Pressing them in slightly allows them to spring out to make adjustments, and then return to the flush position. This method allowed the functionality of pots for each monitoring input, but also allowed us to keep the overall dimensions of the Spark to a minimum.

Dante



Sub Compact Single User Commentary

GlenController

leadphone Mixer (Cont..)

Using the GlenController remote, each pot can be set to a separate pan position. The pots can also be set to cut at the full anti clockwise position, or just to a dim level so that the user cannot turn the monitoring input all the way off. These features are also present on the further auxiliary monitoring inputs.

There are 4 further inputs to the headphone monitoring that can be adjusted on Glencontroller:

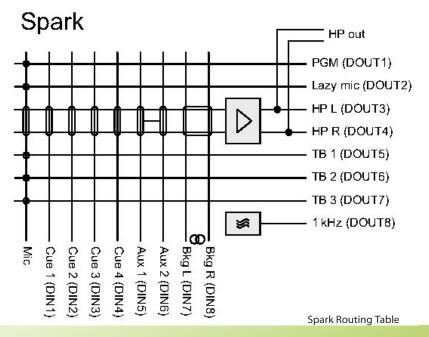
- Sidetone to adjust the users own voice level in their headphones
- Aux 1 Mono input direct to headphones controlled only in GlenController (Aux 1&2 controlled together)
- Aux 2 Mono input direct to headphones controlled only in GlenController (Aux 1&2 controlled together)
- Bkg Stereo input direct to headphones controlled only in GlenController.
- HP

Dante

Spark Direct System Control

The Spark features 8 inputs and 8 outputs across the Dante network, but even with the Spark 3, it only directly needs 4 inputs and outputs. This means that we have 4 inputs and 4 outputs on the network available for further use. This diagram show how we utilise the I/O resource of the Spark to maximise its flexibility for various applications: Mic/Line Input - This is the main mic/line input and can be switched to:

- The Main programme output on Dante out 1, via the top panel switch
- Talkback output 1 via Dante out 5, via the top panel switch (Spark 1 only)
- Talkback output 2 via Dante out 6, via the top panel switch (Spark 1 & 2 only)
- Talkback output 3 via Dante out 7, via the top panel switch (Spark 1,2, & 3 only)
- Permanent live output on Dante out 2
- It is also mixed via a top panel control into a two channel headphone output as sidetone monitoring.



Dante® Commentary



Sub Compact Single User Commentary

GlenController

SPARK

Dante Inputs

- Cue input 1 via Dante in 1, is sent to the headphones via a top panel mix pot Cue input 2 via Dante in 2, is sent to the headphones via a top panel mix pot (Spark 1 only)
- Cue input 3 via Dante in 3, is sent to the headphones via a top panel mix pot (Spark 1 & 2 only)
- Cue input 4 via Dante in 4, is sent to the headphones via a top panel mix pot (Spark 1,2 & 3 only)

Further Outputs

Dante out 3 and 4 - These outputs are in parallel to what is sent to the users headphones, making the 2 channel headphone mix available on the network Dante out 8 - This is a 1kHz tone for assisting with line up

Latest Dante Broadway Design

This Broadway Design can receive audio from multiple network connections, and allows a higher number of Dante inputs and outputs across the network. The design on the Spark actually presents itself on Dante Controller with 8 inputs, and 8 outputs (see routing table for further info)



Spark 3 in Hand



Sub Compact Single User Commentary

Remote Control

<u> Spark Remote Control</u>

The following settings on the Spark are configurable on the unit directly:


- Master headphone volume/panning
- Mic sidetone volume/panning
- Incoming call chime volume

Using the blue side panel buttons enables configuration mode directly on the Spark.

Using the Windows 10 app GlenController enables full remote configuration and monitoring and enables the following control:

- Talk button config options
- Mic input gain/pan
- Phantom on/off
- Compressor on/off
- Pot/switch lock

- Headphone levels volume/pan
- Mic sidetone volume/pan
- Headphone monitoring pot range
- Incoming call chime volume
- PPM meter per input




Standard Remote

Multi Channel Sync

The Spark can easily connect with a PC or Mac and exchange bi-directional multi channel audio. To do this use the Dante Virtual Sound Card (VSC). This is very low cost and available directly from the Audinate web site at www.audinate.com. The Sparks I/O can then interface with any application running on a PC or Mac by simply selecting Dante VSC as its sound device.

This has been very popular when using browser based multi channel intercom and IP



solutions.



Sub Compact Single User Commentary

Versions





SPARK - With single programme monitor input, and one master output





SPARK 1 - Adds 1 talkback channel and monitor





Spark 2 - Adds 2 talkback channels and monitors





Spark 3 - Adds 3 talkback channels and monitors

Dante® Commentary



Sub Compact Single User Commentary

Specification

AUDIO

Mic Input Gain Range 61 to 21dB Phantom Power 48v Equivalent Input Noise 125.6dBu (residual @max gain 150 Ohms) Headphone Impedance

32 to 1000 Ohms (Auto output level to match impedance) Maximum Headphone Output

+18dB into 600 Ohms Headphone Connector 6.35mm (1/4") TRS jack socket

Band Pass Filter 43Hz to 20kHz. Notch filter at 20kHz

NETWORK

24 bit

Dante Yes using Broadway modules AES67 Compliant

Yes SMPTE ST-2110-30 Compliant Yes, using Dante Domain Manager Number Of Network Interfaces 2 - fully isolated Copper Ethernet 1 x Neutrik EtherCON connectors Fibre Ethernet No Audio Sampling Frequency 48kHz Transfer Rate 1000 Mbps Resolution

POWER

ΡοΕ

May be powered by the PoE network port Complies to: IEEE 802.3af-2003 Classification Class 0 **Consumption** <15 Watts **DC Input** 2.5mm Barrel, Centre +Ve, 12Volts **Power On LED** Bright Blue

PHYSICAL

Size 80 x 125 x 80 mm (WxDxH) Weight 0.4Kg Mechanics All aluminium construction, anodized and laser etched, powder coated sides

ENVIRONMENTAL

Operating Temperature 0 to +50 °C (32 to 122 °F) Storage Temperature -20 to +70 °C (-4 °C to 158 °F) Relative Humidty 0 to 95% non-condensing

INCLUDED ITEMS

Handbook Available by download RJ45 Network Cable 2 metre Cat5 RJ45plug /RJ45plug cable

^{⁽Dante^{*})}